




INTERNATIONAL STUDENT EXCHANGE PROGRAMME (ISEP)

GUIDE 20 BOK 20





PREFACE

Welcome to SMU's official International Student Exchange Programme (ISEP) Guidebook, specially curated for all SMU undergraduates.

We know that planning for exchange can be stressful with the many administrative tasks that comes with applying for and planning for exchange.

This guidebook consolidates the OASIS applications that are related to exchange and informs you on how to navigate around them. We have also included a few additional tips that you might find beneficial in your entire ISEP experience!

This guidebook is proudly brought to you by SMU Students' Association.



1. PRE-APPLICATION RESOURCES


Topics covered: How to explore courses in Partner Universities (PUs) that satisfy your graduation requirements, ISEP application requirements

- ► Criteria and Eligibility
- ► Exchange Course Mapping
- ► Exchange Application
- ▶ Financial Matters

2. POST-ACCEPTANCE RESOURCES


Topics covered: What to do after accepting your offer

- ► Exchange Course Confirmation
- ▶ Exchange Worksheet
- ▶ Contact Details











Criteria and Eligibility

Ensure that you are eligible for ISEP before submitting an application.

| Students from LKSCB, SOA, SOE and SOSS | Completed 2 regular terms in SMU Fulfilled min. 8 CUs cGPA ≥ 2.0 |
|--|---|
| Students from SIS | Completed 4 regular terms in SMU Fulfilled min. 16 CUs cGPA ≥ 2.0 |
| Students from SOL - LLB | Completed 4 regular terms in SMU Fulfilled min. 16 CUs cGPA ≥ 3.0 |
| Students from SOL - JD | Completed 2 regular terms in SMU Fulfilled min. 8 CUs cGPA ≥ 3.0 |

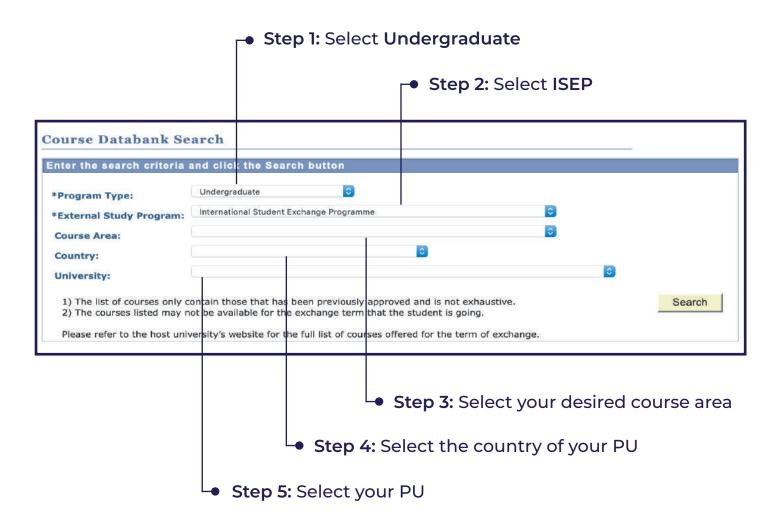
- You are not allowed to apply for ISEP in your final term of coursework.
- You are required to take Leave of Absence (LOA) if you cannot return in time for the next immediate semester.
- Going on an external study programme in Academic Term 2 or Modified Term 2 restricts you from enrolling in Term 3A and 3B.

To kick off your research journey, it is important to first look at:

- 1. Credit Transfer Handbook: This handbook shows the courses in SMU that are eligible for credit transfers. Link: https://smu.sg/ISEPCTH
- 2. Partner Universities (PUs) Overview List: This shows the list of PUs available for your exchange semester. Link: https://smu.sg/ISEPUsefulMaterials (other resources are available here as well)

Exchange Course Mapping

This database shows the modules that SMU students have took in PUs to clear their course requirements.



Pro-tip

- Skip Course Area to view the complete list of courses in the PUs.
- Courses in this database may no longer be offered in the PUs as they update their curriculum. Always refer to the PUs' website for the most updated courses available.

Sample of search results



Exchange Application

This application is where you apply for ISEP.

- You may select up to 7 choices of PUs.
- You may indicate your interest in a scholarship, loan, or any type of funding for your exchange programme.
- A short write-up on your study plan is required (max. 5,000 characters). This
 assists the International Office in the selection process and finding the best
 exchange programme for you. Questions include:
 - Reasons for your choices (max. 100 words)
 - Your career goals/aspirations (max. 50 words)
 - Additional information you deem useful for your application (max. 50 words)
- Ensure that your SLiMS record is up to date as it is also used to assess your eligibility. Find out more about SLiMS and how to update it at our OASIS Guidebook here: bit.ly/smusa-oasis-guidebook

Important notes


- There are **2 rounds** of application for each exchange semester. You may reject your first offer and reapply for the second round.
- Rejecting your first offer will not affect your priority in any subsequent applications.
- However, rejecting your second offer will place you in a lower priority for subsequent applications.

Financial Matters

Consider the following finances while deciding on your PU.

- Fees to consider: SMU tuition fees, PU miscellaneous fees, air tickets, accommodation, living expenses, VISA application, insurance, mandatory health check-ups and vaccines.
- Estimated expenses may be found on PUs' websites.
- The list of financial aid may be accessed via https://smu.sg/ISEPFinAid





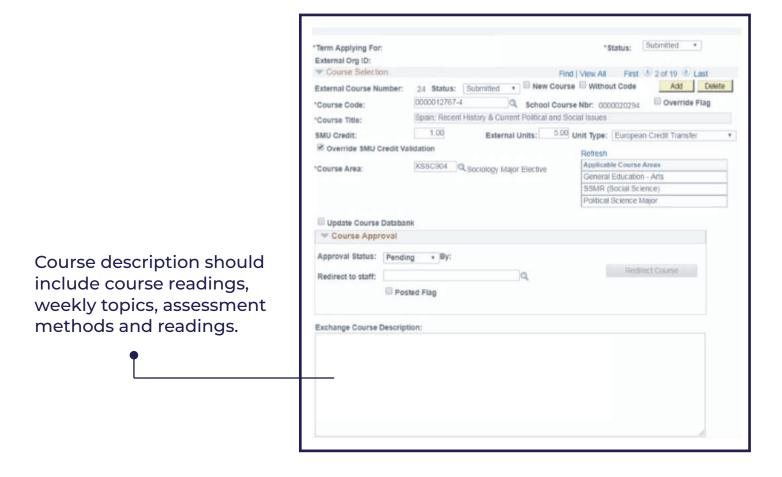


Exchange Worksheet

This application is where you submit your external course mappings for credit transfer purposes. This happens after accepting your ISEP offer and these courses will be subjected to the school's approval.

A walk-through video on filling up your exchange worksheet is available at https://smu.sg/ExchangeWorksheetDemo (use Chrome).

Sample of exchange worksheet



Important notes

- Courses in PUs might be cancelled due to curriculum changes. As such, always submit 2 - 3 alternatives as backup courses.
- You can submit a maximum of 15 courses.
- The review of your exchange worksheet will take at least 7 days.


Exchange Course Confirmation

This application displays the approved courses from the Exchange Worksheet you submitted. Upon receiving approval, you will need to confirm the courses that you are taking in ISEP for credit transfer.

• A maximum of 5 CUs can be fulfilled on exchange.

E.g. Assuming each course is 1 CU - if you submitted 10 courses in your

Exchange Worksheet and all 10 are approved, you can only select a maximum of 5 courses to enroll in.



CONNECT WITH US:



@sgsmusa



@sgsmusa



www.smusa.sg



SMU Students' Association (SMUSA)

For ISEP-related enquiries, please contact the ISEP team at isep.outbound@smu.edu.sg.

For enquiries on undergraduate curriculum, academic advising on study plans and LOA matters, please contact your respective schools.

You are strongly encouraged to attend the ISEP Application Briefing hosted once every semester for more information. Look out for their email to register for the session in time.